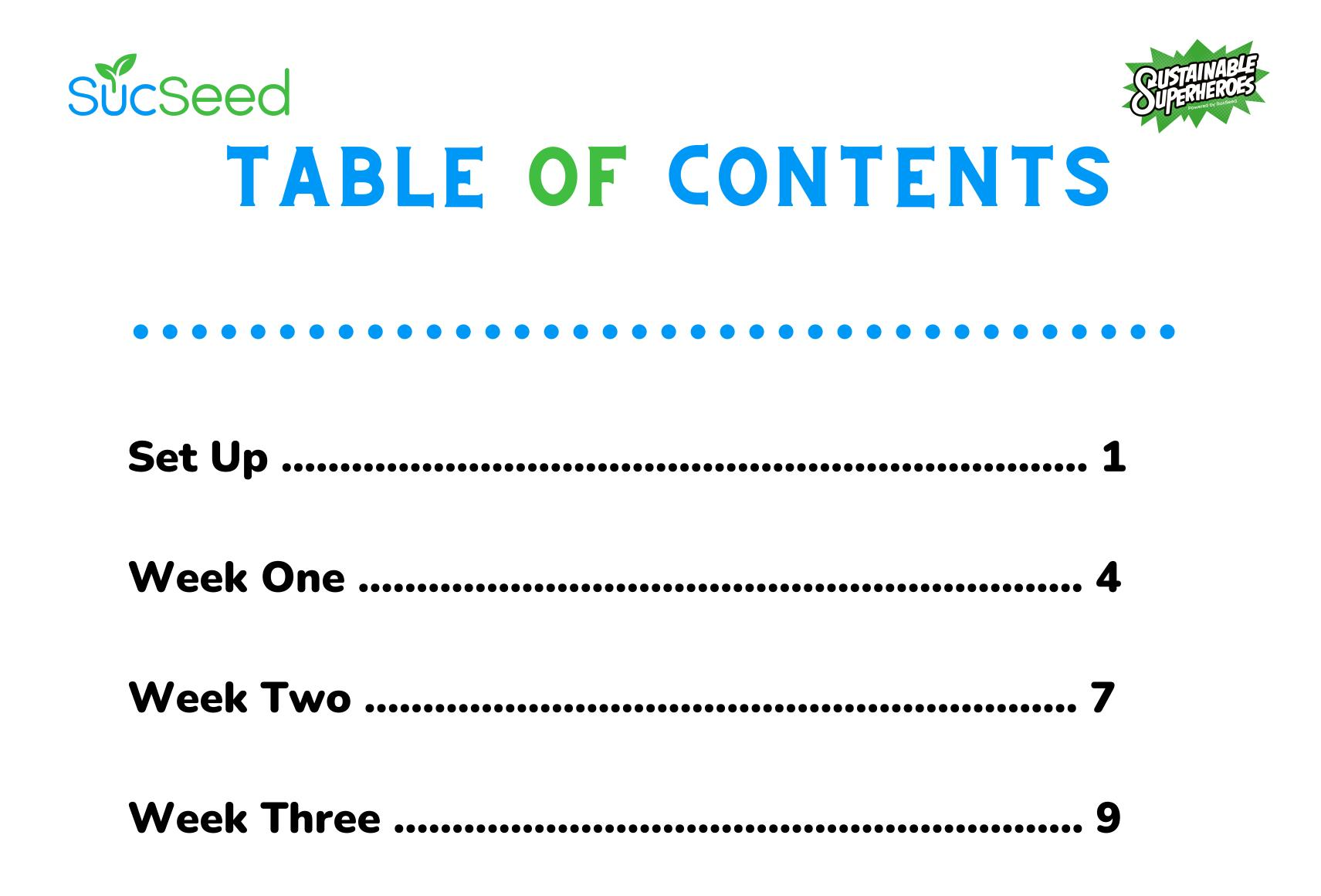




Sucseed

Growing Journal



Week Four	,	11
Week Five		13

Harvest 15





Draw and label the parts of your Grow Garden.







Create an instruction manual. Use words, pictures, or both to list the steps for setting up a Grow Garden.

Steps:

5

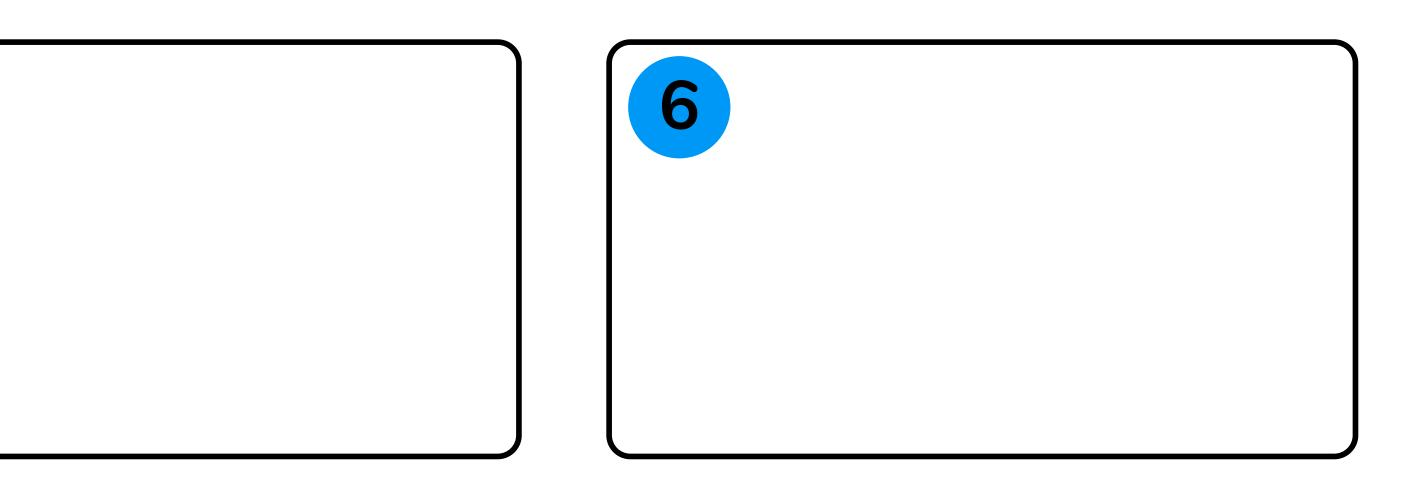










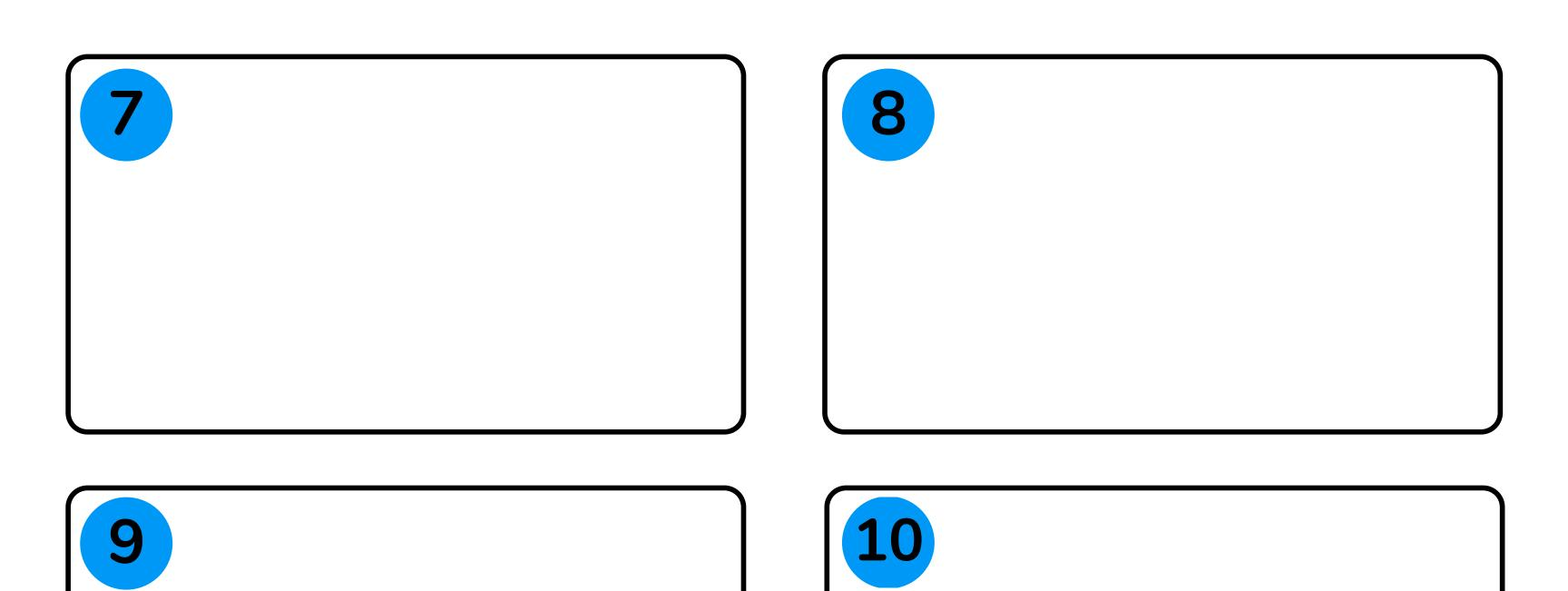








Steps:














Type of Seeds planted: _____

Number of Seeds planted: _____

What was your favourite part of setting up the Grow Garden?

What was difficult? How would you change it next time?

Colour the pot(s) you think will sprout the fastest.








Number of Sprouts:

Colour the pot(s) you think will sprout the fastest.



Did anything surprise you about your garden this week?


How many sprouts do you think your garden will have next week?














Number of Sprouts:

Colour the pots that have sprouts in them.

Colour the pots that have sprouts in them.



How tall is the highest sprout in your garden?

 mm
 cm
 m


How many leaves do you think your garden will have next week?














Number of Leaves:

Colour the 4 pots with the most leaves in them.





Measure the height of the tallest plant in your garden.

_____ mm _____ cm _____


How tall do you think your plant will be next week?
















Colour the 2 pots with the plants you think are the healthiest.



Why do you think those plants are the healthiest?

Measure the height of the tallest plant in your garden.

n) ľ	Υ	1
---	------------	---	---

cm




m










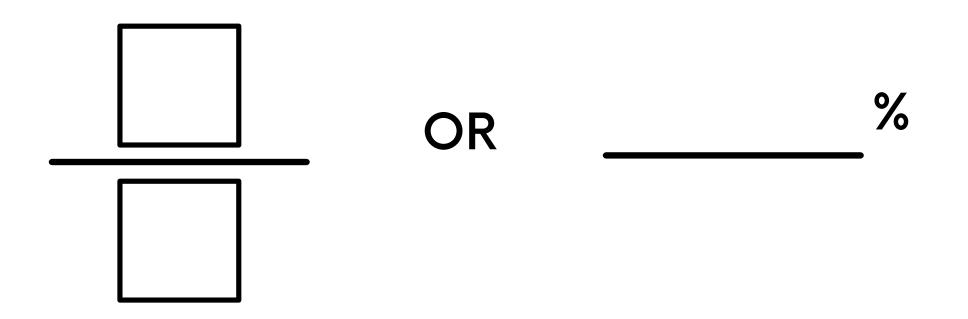




Colour the 2 pots with the plants you think are the healthiest.



Write the number of pots with plants in them as a fraction and a percentage.



Measure the height of the tallest plant in your garden.



_____ cm

_____ m
















GROW GARDEN HARVEST

Colour the pot with the healthiest plant in it.



List 3 reasons you chose this plant as the healthiest.

1.

2.

3.

What are you going to do with your harvest?









